CASE STUDY



COMPOSITES IN AEROSPACE – Case studies

Abstract

A workshop on Living with Composites - Lessons Learnt in the Use of Composites on Aerospace and Marine Structures

National Oceanography Centre, Southampton, UK 27 June, 2006

Narendhar Rao S.

Technical Lead Composites and Knowledge Based Engineering Infosys Ltd.

Dr. Ravi Kumar G. V. V.

Group Technical Consultant Product Life Cycle and Engineering Solutions Infosys Ltd.



Contents

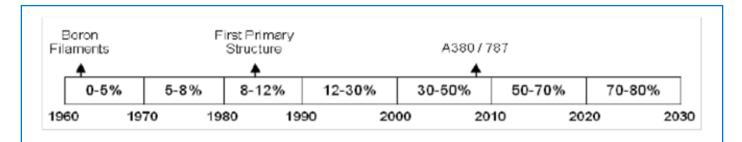
- Composites in Aerospace Industry
- Key Enablers For Composites Growth
- FE analysis to Estimate Damage & its Growth
- FE analysis for Computational Repair Assessment
- Lateral wing Box Stringer Development
- Design of composite rib spar interfaces
- Composites Sandwich Floor Panel Design for A380F
- Design of nose wheel well doors
- Knowledge based process improvements in wing skin
- Automation in flat pattern and manufacturing data generation
- Infosys Resources/Tools Role in Other Leading Composites programs

Composites in Aerospace Industry

• Key factors influencing the usage of composites:

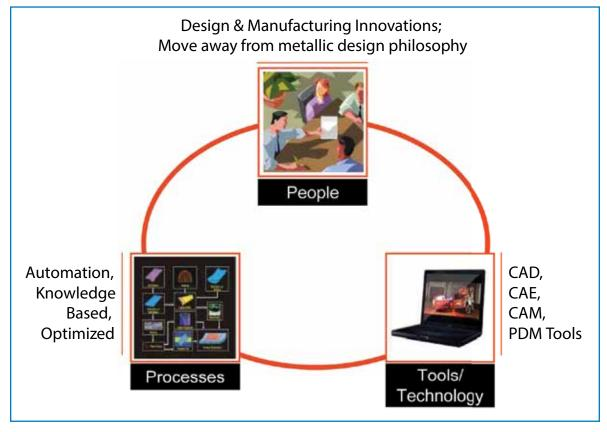
100	Civil Aircraft	Structural performance, Cost, Safety, Regulation compliance] [Composites		
-	Millitary Aircraft	Structural performance. Weight, Assembly and maintenance Multi function design, superior fatigue properties	-	Materials for the Present & Future		
-	Helicopters					
1	Space Application	Light weight design, low response to thermal variations		 Amenable for advanced manufacturing processes Superior fatigue properties Reduced Cost of Ownership 		

Composites usage over the years in Commercial Aircraft Industry



Focus is on Affordability, Safety, Ease of Maintenance and Comfort

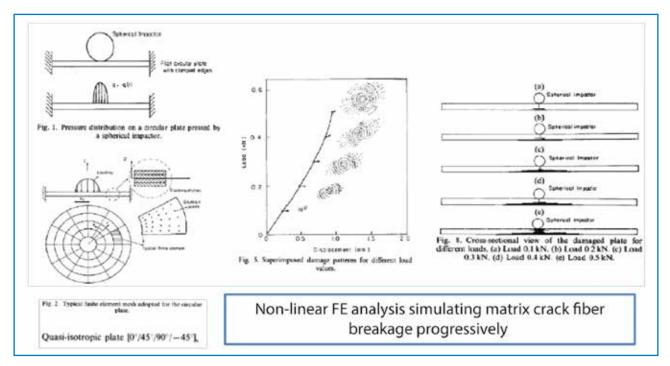
Key Enablers for Composites Growth



FE analysis to Estimate Damage & its Growth

• Objective

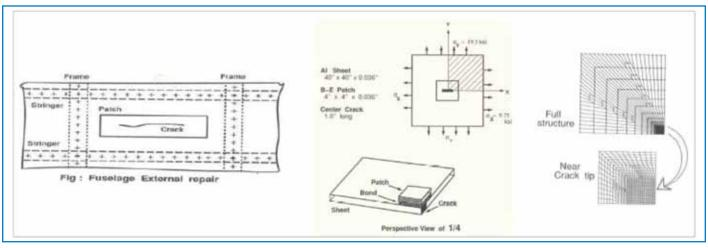
- To estimate damage and its growth under low velocity impact - Debris hit or tool drop



FE analysis to Estimate Damage & its Growth

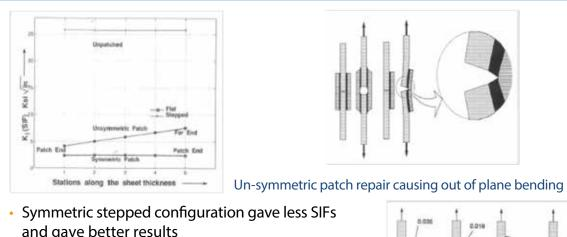
• Objective

- To assess the effectiveness of the repair through FE analysis

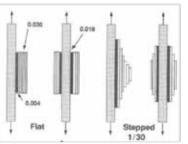


- FE analysis
- 8 Noded 3D bricks Cracked sheet 4 element layers, Adhesive 3 element layers
- Geometric Non-linearity, Linear material
- SIF by displacement extrapolation computed using modified crack closure integral (MCCI)
- Patch effectiveness is ratio of residual life with patch to residual life without patch

FE Analysis for Computational Repair Assessment (contd..)



		Stress Intensity Factors (SIF)					
		Phy 1	Ply 2	Ply 3	Ply 4	Ply S	Phy 6
	Symmetric • Flat	4	4	4			
Configuration i**	Symmetric - Step	4.348	3.968	3.628			
	Unsymmetric - Flat	4	4	4	4	4	4
Configuration #**	Unsymmetric • Step	4.852	4.492	4.132	3.772	3.412	3.052



Finite Element Analysis can predict damage & assess repair

Airbus Lateral Wing Box Stringer Development

Project Scope:

Design support for Airbus lateral wing box composite upper cover stringer development; Stringer & Skin – Non-crimped fabric

Challenges:

- Co-cured and co-bonded technology
- Consideration of maintenance issues during design
- Cost of ownership
- Mass production

Lessons Learnt:

- Need for design automation reducing the development time and improved quality
- Bridging the technology gaps between Lab to production

Design of composite rib spar interfaces

- Project Scope:
 - Design support for Airbus lateral wing box composite upper cover stringer development; Stringer & Skin – Non-crimped fabric
- Challenges:
 - Co-cured and co-bonded technology
 - Consideration of maintenance issues during design
 - Cost of ownership
 - Mass production

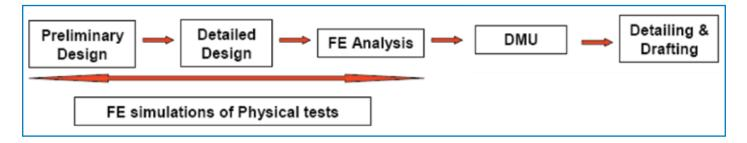
Lessons Learnt:

- Need for design automation reducing the development time and improved quality
- Bridging the technology gaps between Lab to production

Composites Sandwich Floor Panel Design for A380F

Project Scope:

– To provide design and analysis support on composites sandwich floor panels of A380 freighter through US aerospace supplier. This includes design of floor panels and their connecting sheets for both upper and main decks involving:





Composite wing cover



Roll Formed Stringer



Lessons Learnt:

- Conflicting design requirements
- Stringent weight targets
- Optimization based on engineering judgment
- Innovation is the Key
- Reuse of Knowledge
- Automation tools and utilities are necessary
- Mechanisms to handle huge design data
- FE simulations with limited material data

Design of nose wheel well doors

• Project Scope:

 Design of composite sandwich doors for nose wheel well along with hinges and mechanisms for 787 aircraft through US supplier. The scope includes preliminary design, analysis (FE & Analytical) and detailed design (IDP & FDP).



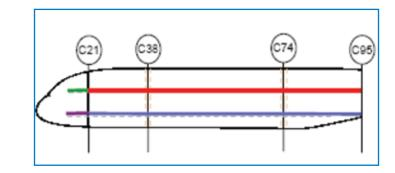
- Complex skin and cores configurations
- Complex loading conditions
- Many design, stress and manufacturing constraints
- Complex design procedures and guidelines
- Stringent time schedules
- Stringent weight constraints

• Lessons Learnt:

- Company specific design procedures and guidelines
- Need for automation through state of the art tools and utilities
- Limited material test data
- Continuous load and design changes

Knowledge based process improvements in wing skin





Automation in flat pattern and manufacturing data generation

• Project Scope:

- Flat pattern and manufacturing data generation for spars, fin, test boxes, ribs, wing skin, fin skin, fuselage panels, nozzle flaps, air intake ducts of combat aircraft involving:
- Modeling the manufacturing plies and the tool surface within CADDS-Composites.
- Generation Flat pattern of tool surface and the manufacturing plies on tool surface.

- Automatic generation of flat

allocation data on all the flattened plies


 Automatic nesting of all the tape cut-pieces and printing the nested cut-piece information onto a file for manufacturing interface

• Lessons Learnt:

- Need to use composites tools
- Automation is a key

Tools Used:

 CADDS5, AUTOLAY(CADDS-COMPOSITES)



Infosys Resources/Tools Role in Other Leading Composites programs

Indian LCA	HANSA	CADDS-COMPOSITES in AIRBUS		
Lan-				
Design & Development Wing & Fin skins Fuselage bulkheads , Fuel tanks Cockpit, Sandwich floors	Design & Development Composite panels of composite two seat aircraft, complied JAR/VLA requirements	A380:Central torsion box, ailerons, floor panels TANGO:Central torsion box, aileron A340:Keel beam, fin		



For more information, contact askus@infosys.com

© 2018 Infosys Limited, Bengaluru, India. All Rights Reserved. Infosys believes the information in this document is accurate as of its publication date; such information is subject to change without notice. Infosys acknowledges the proprietary rights of other companies to the trademarks, product names and such other intellectual property rights mentioned in this document. Except as expressly permitted, neither this documentation nor any part of it may be reproduced, stored in a retrieval system, or transmitted in any form or by any means, electronic, mechanical, printing, photocopying, recording or otherwise, without the prior permission of Infosys Limited and/ or any named intellectual property rights holders under this document.

